Competitive Industrial Performance Index 2023



Latin America and the Caribbean Middle-income industrial economies RANK 85

(index of 153 countries)

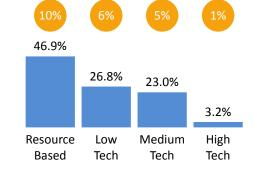
Score **0.019** World average **0.061**

Manufacturing sector summary (2021)

Export data are in current USD, all other values - in constant 2015 US dollars

GDP: 42.4 billion | 6,325 per capita **Manufacturing value added:** 8,370 million | 1,248 per capita **Manufacturing exports:** 2,350 million | 351 per capita

See full manufacturing profile at stat.unido.org/country-profile Readers Guide: stat.unido.org/content/learning-center/cip-readers-guide



Performance indexes

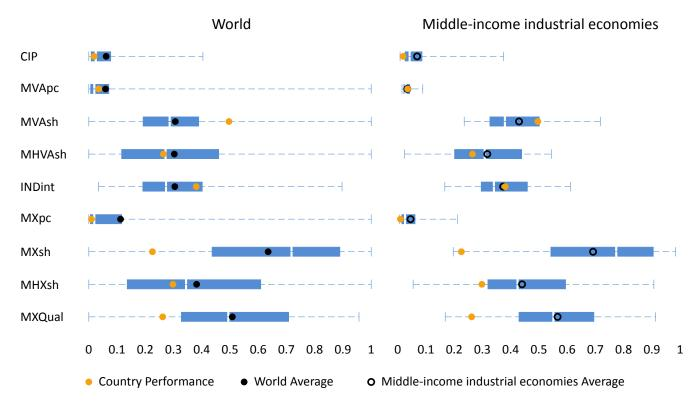
	Rank 2021	Score 2021	World Average	Rank 2020	Trend
Competitive Industrial Performance Index	85	0.019	0.061	85 ightarrow	1990 2021
Manufacturing Value Added Indexes					
Manufacturing Value Added per Capita Index	59	0.035	0.059	60	
Share of Manufacturing Value Added in GDP Index	19	0.496	0.306	19	
Share of Medium and High-Tech Activities in Total Manufacturing Value Added Index	79	0.264	0.303	79	
Industrialization Intensity Index	41	0.380	0.305	41	
Share of World Manufacturing Value Added Index	68	0.002	0.021	69	
Manufacturing Export Indexes					
Manufacturing Export per Capita Index	102	0.009	0.112	107	
Share of Manufacturing Exports in Total Exports Index	134	0.225	0.635	136	
Share of Medium and High-Tech Activities in Total Manufacturing Export Index	89	0.298	0.382	85	
Index Industrial Export Quality Index	129	0.262	0.508	126	
Share in World Manufacturing Export Index	103	0.001	0.033	104	

 1^{st} dimension: Capacity to produce and export manufactures

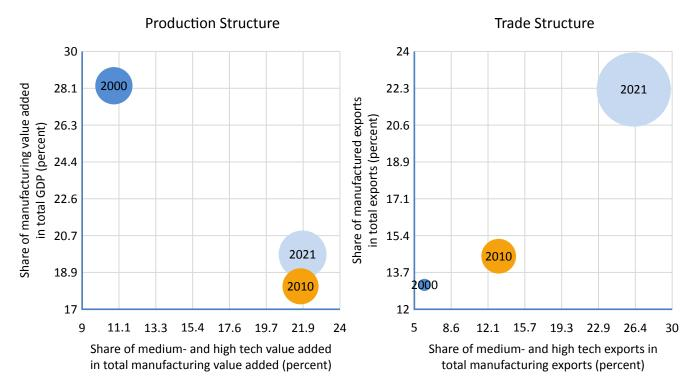
2nd DIMENSION: TECHNOLOGICAL DEEPENING AND UPGRADING

3rd DIMENSION: WORLD IMPACT

Comparative competitiveness



Changes to trade and production structure



Bubble size represents manufacturing value added and manufactured exports per capita.